

ABBREVIATION

CURB AND GUTTER
EDGE OF ASPHALT
EXISTING
MANHOLE
PEDESTRIAN
PROPOSED
STORM
SIDEWALK
TELEPHONE
TYPICAL

LEGEND

PROPERTY LINE	
ROW	
EASEMENT	
STOP SIGN	· 6
SANITARY SERVICE LINE	- ss ——
GAS SERVICE LINE	- G
WATER SERVICE LINE	- w
ELECTRIC SERVICE LINE	- Е
TELE SERVICE LINE	- Е
ADA ACCESSIBLE ROUTE. TO PUBLIC ROW NUMBER OF PARKING STALLS	
HANDICAP PARKING.	3
PRO. ASPHALT	777

Project ID 0640687A

Whataburger 7845 Meridian Park Dr Falcon, CO

Date: 9-20-2024 DEBBIE MOLTZ SALES:

MEGAN AUDERER Designer: INES HERRASTI

Revision Note

A1-A4 -Building
mfg and install (4) sets of WHATABURGER
channel letters
(1) front elevation
(1) left entry elevation
(1) back elevation
(1) right drive thru elevation

B/C - Entry channels/Logo (1) set of entry channels (1) W logo mounted to channels. Scale size based off provided elevations. 54" or 60"

D - Building (1) 42" W logo on back left corner of drive thru elevation

Information Required for Production

Customer Approval

Signature

MM/DD/YYYY

All rights reserved. The artwork depicted herein are copyrighted and are the exclusive property of Pattison ID and as such cannot be reporduced and/or distributed, in whole or in part, without written permission of Pattison ID.

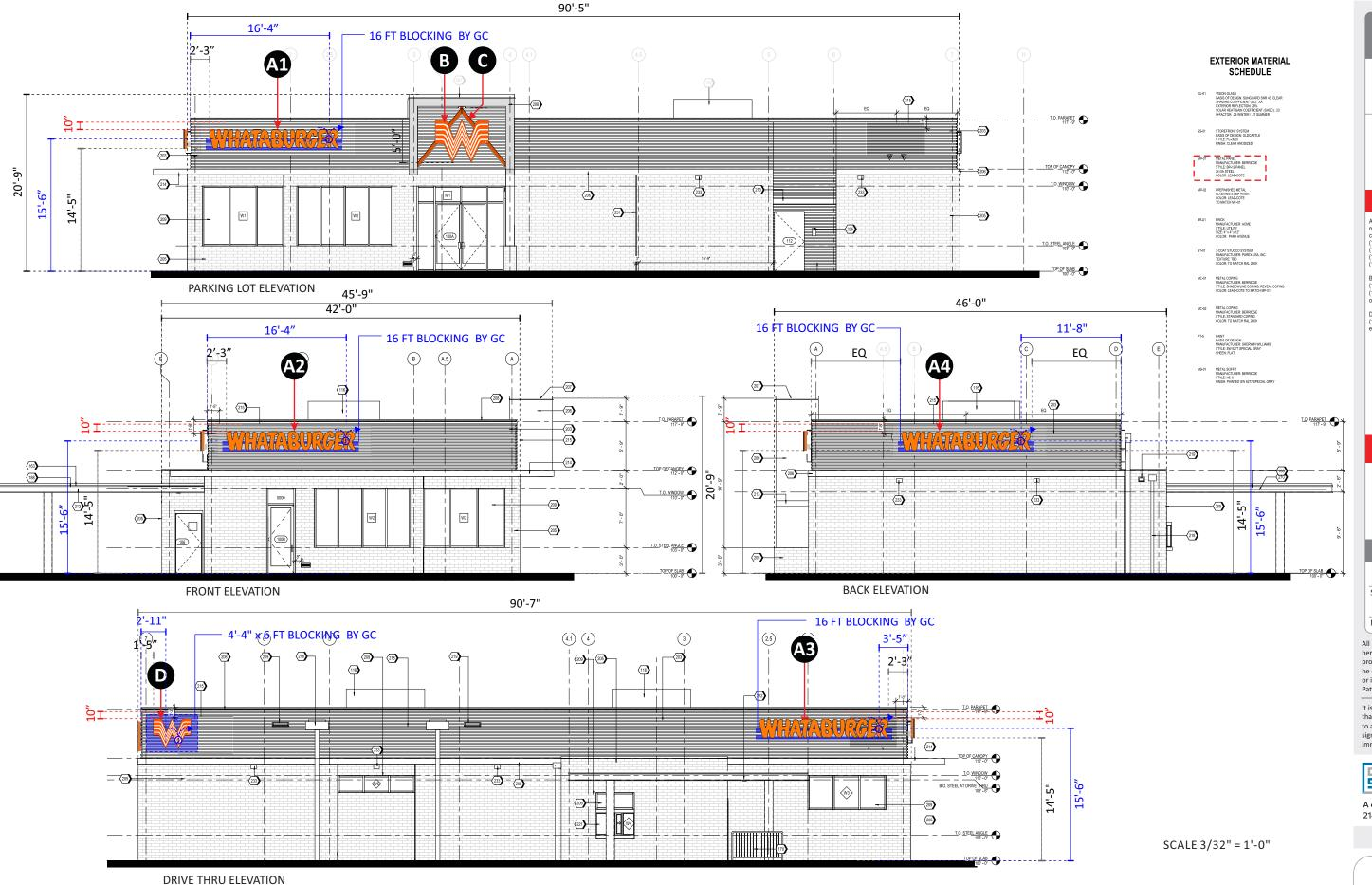
It is the Customer's responsibility to ensure that the sign installation location is suitable to accept and support the installation of the signs being ordered. Notify Pattison ID immediately if further details are required.



A division of Pattison ID 214.902.2000 chandlersigns.com

Page 1 of 7





Project ID 0640687A

Whataburger 7845 Meridian Park Dr Falcon, CO

Date: 9-20-2024 SALES: DEBBIE MOLTZ

MEGAN AUDERER Designer: INES HERRASTI

Revision Note

A1-A4 -Building
mfg and install (4) sets of WHATABURGER
channel letters
(1) front elevation
(1) left entry elevation
(1) back elevation
(1) right drive thru elevation

B/C - Entry channels/Logo (1) set of entry channels (1) W logo mounted to channels. Scale size based off provided elevations. 54" or 60"

D - Building
(1) 42" W logo on back left corner of drive thru

Information Required for Production

Customer Approval

Signature

MM/DD/YYYY

All rights reserved. The artwork depicted herein are copyrighted and are the exclusive property of Pattison ID and as such cannot be reporduced and/or distributed, in whole or in part, without written permission of Pattison ID.

It is the Customer's responsibility to ensure that the sign installation location is suitable to accept and support the installation of the signs being ordered. Notify Pattison ID immediately if further details are required.



CHANDLER SIGNS

A division of Pattison ID 214.902.2000 chandlersigns.com

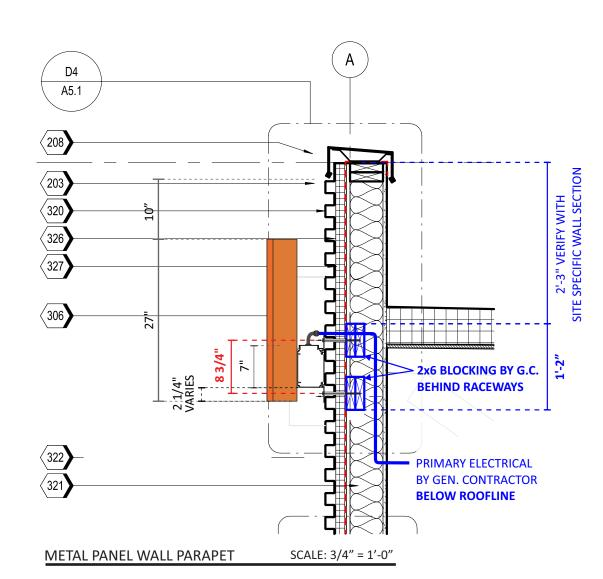
Page 2 of 7

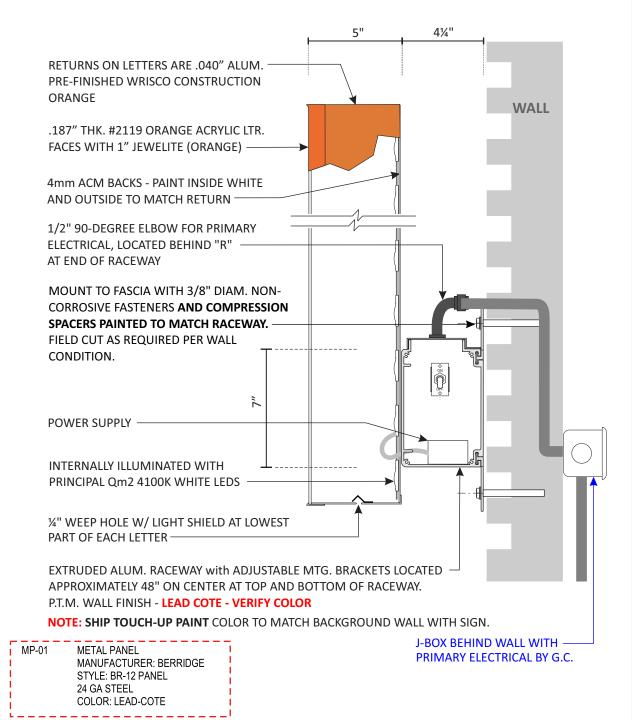


A1 A2 A3 A4 FOUR (4) SETS REQUIRED - MANUFACTURE AND INSTALL

SCALE 1/2"=1'-0"

34 SQ. FT.





LETTER SECTION N.T.S.

NOTE TO INSTALLER

- ALL BOLTS ON RACEWAY TO BE PAINTED TO MATCH BACKGROUND WALL AFTER SIGN HAS BEEN INSTALLED
- PLUG OPENINGS IN TOP OF RACEWAY



2014 / 2017 NEC COMPLIANT SWITCH / LABEL

Project ID 0640687A

Whataburger 7845 Meridian Park Dr Falcon, CO

Date: 9-20-2024 SALES: DEBBIE MOLTZ

MEGAN AUDERER PM: Designer: INES HERRASTI

Revision Note

A1-A4 -Building
mfg and install (4) sets of WHATABURGER
channel letters
(1) front elevation
(1) left entry elevation
(1) hack elevation

(1) back elevation (1) right drive thru elevation

B/C - Entry channels/Logo (1) set of entrry channels (1) W logo mounted to channels. Scale size based off provided elevations. 54" or 60"

D - Building (1) 42" W logo on back left corner of drive thru

Information Required for Production

Customer Approval

Signature

MM/DD/YYYY

All rights reserved. The artwork depicted herein are copyrighted and are the exclusive property of Pattison ID and as such cannot be reporduced and/or distributed, in whole or in part, without written permission of Pattison ID.

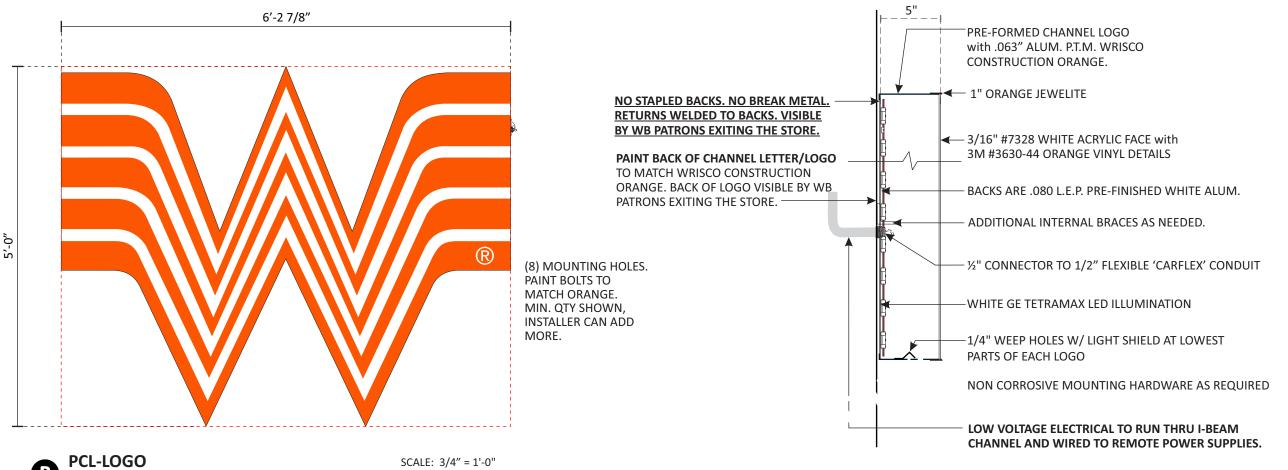
It is the Customer's responsibility to ensure that the sign installation location is suitable to accept and support the installation of the signs being ordered. Notify Pattison ID immediately if further details are required.



A division of Pattison ID 214.902.2000 chandlersigns.com

Page 3 of 7





LETTER SECTION

N.T.S.

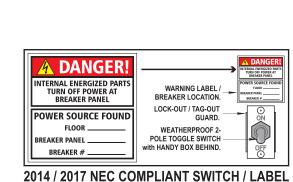
REMOTE POWER SUPPLY

PRIMARY ELECTRICAL BY G.C. (NOT INCLUDED BY CHANDLER SIGNS)

NOTE: REMOTE POWER SUPPLY. VERIFY PLACEMENT

NOTE: SHIP TOUCH-UP PAINT COLOR TO MATCH BACKGROUND WALL WITH SIGN. ALL BOLTS ON RACEWAY TO BE PAINTED TO MATCH AFTER SIGN IS INSTALLED.

NOTE: LOCATION OF PRIMARY ELECTRICAL WITHIN THE BUILDING (AND LOCATION OF REMOTE POWERS SUPPLIES) TO BE IDENTIFIED BY THE ARCHITECT.





Whataburger 7845 Meridian Park Dr Falcon, CO

Date: 9-20-2024 SALES: DEBBIE MOLTZ PM: MEGAN AUDERER Designer: INES HERRASTI

Revision Note

A1-A4 -Building
mfg and install (4) sets of WHATABURGER
channel letters
(1) front elevation
(1) left entry elevation
(1) back elevation
(1) right drive thru elevation
(1) right drive thru elevation

B/C - Entry channels/Logo (1) set of entry channels (1) W logo mounted to channels. Scale size based off provided elevations. 54" or 60"

D - Building (1) 42" W logo on back left corner of drive thru

Information Required for Production

Customer Approval

Signature

MM/DD/YYYY

All rights reserved. The artwork depicted herein are copyrighted and are the exclusive property of Pattison ID and as such cannot be reporduced and/or distributed, in whole or in part, without written permission of Pattison ID.

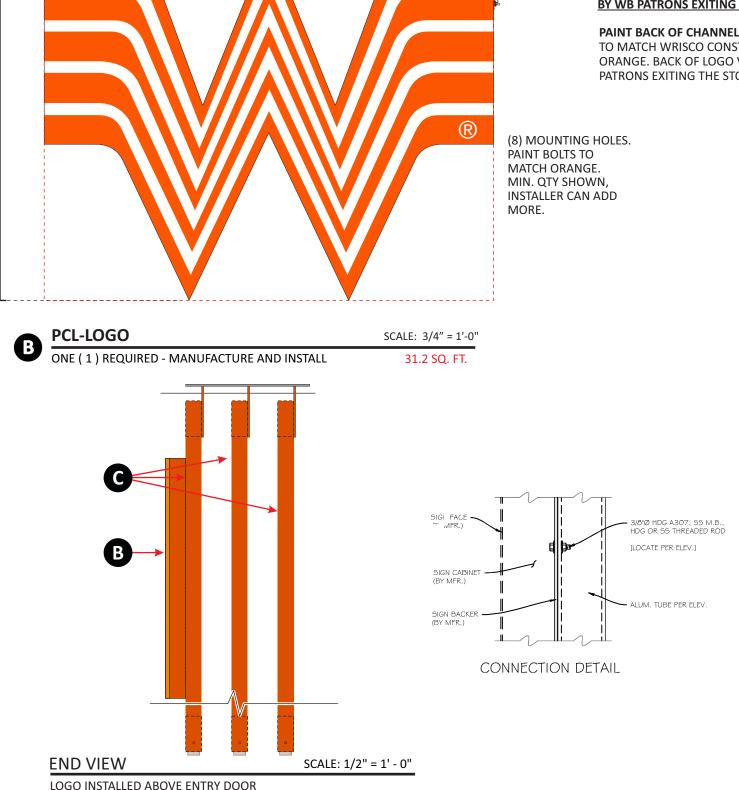
It is the Customer's responsibility to ensure that the sign installation location is suitable to accept and support the installation of the signs being ordered. Notify Pattison ID immediately if further details are required.



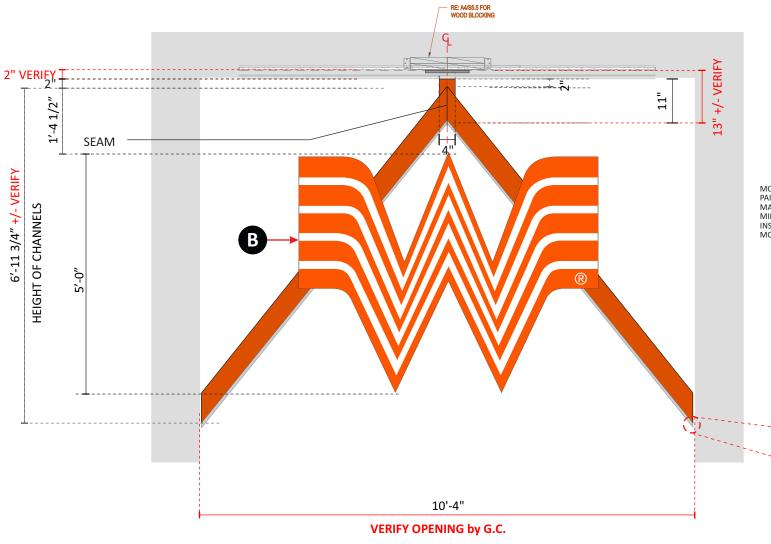
A division of Pattison ID 214.902.2000 chandlersigns.com

Page 4 of 7

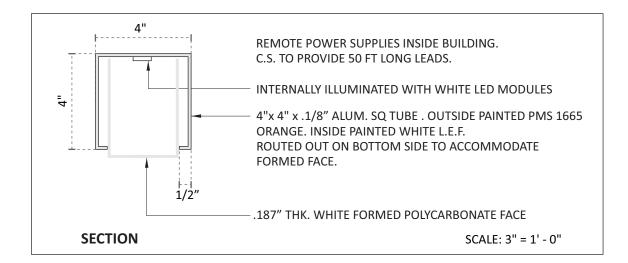


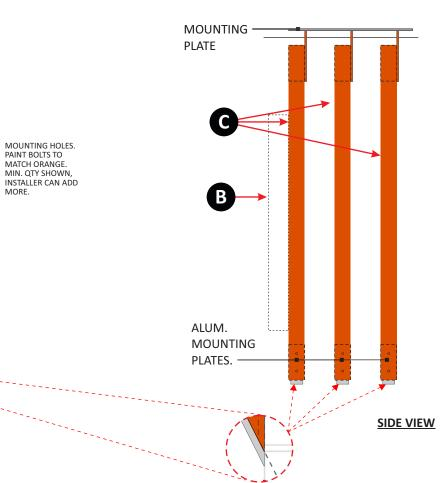


C LIT CHANNELS MAIN ENTRY ELEVATION SCALE: 1/2" = 1' - 0" THREE (3) REQUIRED - MANUFACTURE & INSTALL



ATTACHMENT METHOD TBD (ENTRY PORTAL BY OTHERS /GC). NOTE: STRUCTURE INSIDE ENTRY PORTAL IS REQUIRED AT THE TOP AND ON THE SIDES.





NOTE: AT THE BOTTOM OF ALL 3 CHANNELS AT BOTH SIDES THE POLYCARBONATE IS TO EXTEND ALL THE WAY BACK/DOWN TO THE WALL (PAST ALUM. END) CUT IN AN ANGLE AND IS TO BE CAPPED/CLOSED OFF TO AVOID LIGHT LEAKS.

Project ID 0640687A

Whataburger 7845 Meridian Park Dr Falcon, CO

Date: 9-20-2024 SALES: DEBBIE MOLTZ

PM: MEGAN AUDERER Designer: INES HERRASTI

Revision Note

A1-A4 -Building
mfg and install (4) sets of WHATABURGER
channel letters
(1) front elevation
(1) left entry elevation
(1) back elevation
(1) right drive thru elevation

B/C - Entry channels/Logo (1) set of entry channels (1) W logo mounted to channels. Scale size based off provided elevations. 54" or 60"

D - Building (1) 42" W logo on back left corner of drive thru

Information Required for Production

Customer Approval

Signature

MM/DD/YYYY

All rights reserved. The artwork depicted herein are copyrighted and are the exclusive property of Pattison ID and as such cannot be reporduced and/or distributed, in whole or in part, without written permission of Pattison ID.

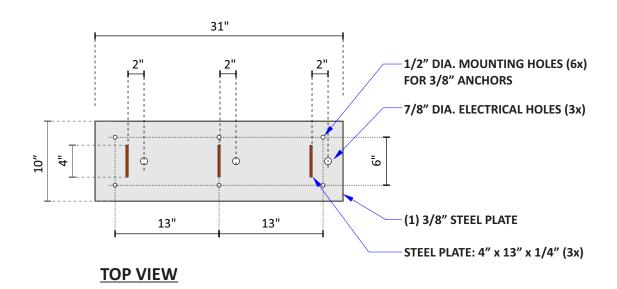
It is the Customer's responsibility to ensure that the sign installation location is suitable to accept and support the installation of the signs being ordered. Notify Pattison ID immediately if further details are required.

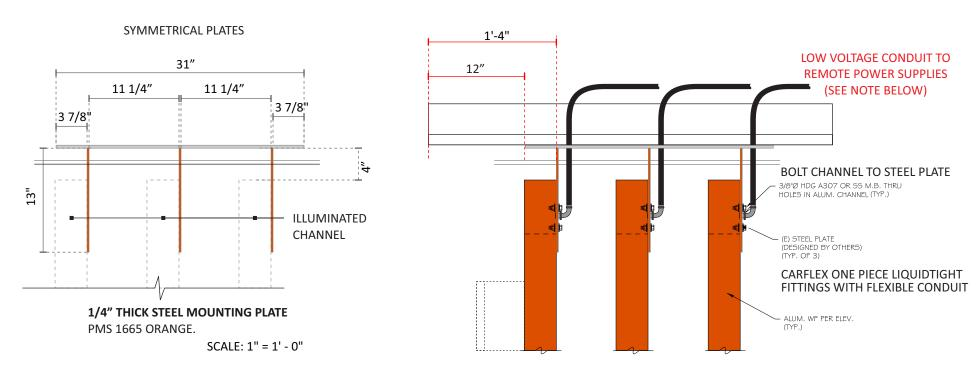


A division of Pattison ID 214.902.2000 chandlersigns.com

Page 5 of 7







PROPER INSTALL OF CHANNELS IS SUBJECT TO PLATES TO BE SPACED, LEVEL AND PLUMB

Project ID 0640687A

Whataburger 7845 Meridian Park Dr Falcon, CO

Date: 9-20-2024 DEBBIE MOLTZ SALES:

PM: MEGAN AUDERER Designer: INES HERRASTI

Revision Note

A1-A4 -Building
mfg and install (4) sets of WHATABURGER
channel letters
(1) front elevation
(1) left entry elevation
(1) back elevation
(1) right drive thru elevation

B/C - Entry channels/Logo (1) set of entry channels (1) W logo mounted to channels. Scale size based off provided elevations. 54" or 60"

D - Building
(1) 42" W logo on back left corner of drive thru
elevation

Information Required for Production

Customer Approval

Signature

MM/DD/YYYY

All rights reserved. The artwork depicted herein are copyrighted and are the exclusive property of Pattison ID and as such cannot be reporduced and/or distributed, in whole or in part, without written permission of Pattison ID.

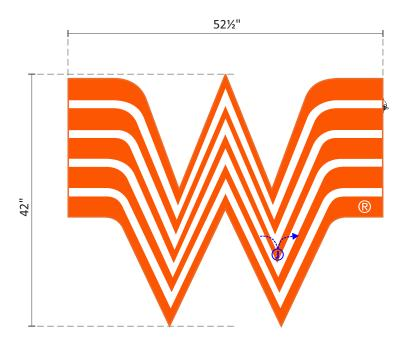
It is the Customer's responsibility to ensure that the sign installation location is suitable to accept and support the installation of the signs being ordered. Notify Pattison ID immediately if further details are required.

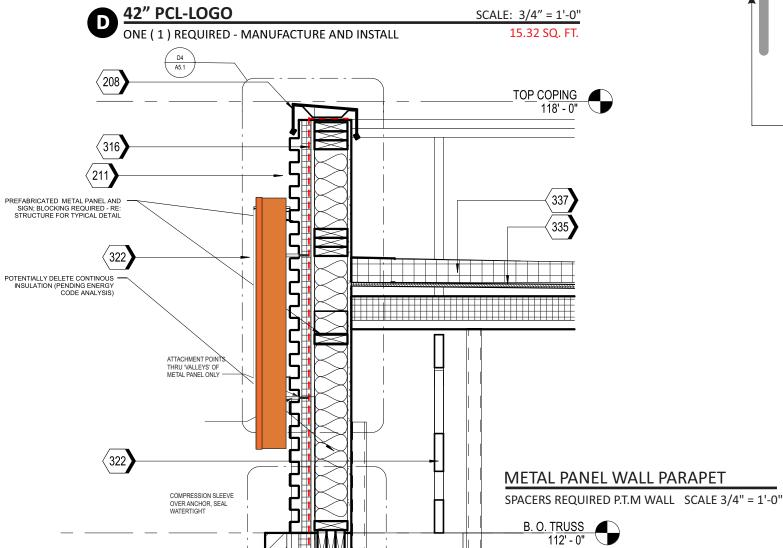


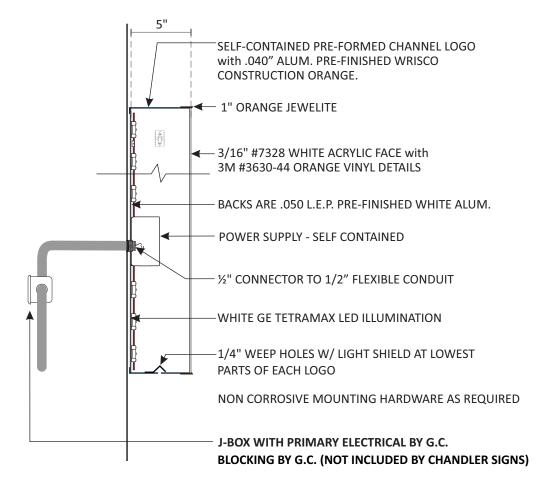
A division of Pattison ID 214.902.2000 chandlersigns.com

Page 6 of 7





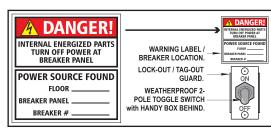




LETTER SECTION N.T.S.

SELF-CONTAINED

5/8" PLYWOOD BLOCKING AND PRIMARY ELECTRICAL BY G.C. (NOT INCLUDED BY CHANDLER SIGNS)



2014 / 2017 NEC COMPLIANT SWITCH / LABEL

Project ID 0640687A

Whataburger 7845 Meridian Park Dr Falcon, CO

Date: 9-20-2024 SALES: DEBBIE MOLTZ

MEGAN AUDERER Designer: INES HERRASTI

Revision Note

A1-A4 -Building
mfg and install (4) sets of WHATABURGER
channel letters
(1) front elevation
(1) left entry elevation
(1) back elevation
(1) right drive thru elevation

B/C - Entry channels/Logo (1) set of entry channels (1) W logo mounted to channels. Scale size based off provided elevations. 54" or 60"

D - Building
(1) 42" W logo on back left corner of drive thru

Information Required for Production

Customer Approval

Signature

MM/DD/YYYY

All rights reserved. The artwork depicted herein are copyrighted and are the exclusive property of Pattison ID and as such cannot be reporduced and/or distributed, in whole or in part, without written permission of Pattison ID.

It is the Customer's responsibility to ensure that the sign installation location is suitable to accept and support the installation of the signs being ordered. Notify Pattison ID immediately if further details are required.



A division of Pattison ID 214.902.2000 chandlersigns.com

Page 7 of 7

