# CALIBER COLLISION

SITE # TBD 10706 MALTESE POINT FALCON, CO 80831

YOUR PARTNER IN BUILDING AN **OUTSTANDING** IMAGE







DESIGN SIGN STATUS - MAIN ID WALL SIGNS			
SIGN #	LOCATION	SIGN TYPE	TECHNICALLY VERIFIED
1	NORTH ELEVATION	RELOCATE ILLUMINATED CHANNEL LETTERS ON R/W	Х

DESIGN SIGN STATUS - FREESTANDING SIGNS		
2 MALTESE POINT	D/F MONUMENT SIGN - ILLUMINATED	

DESIGN SIGN STATUS - SECONDARY WALL SIGNS / DIRECTIONALS / PANELS			
3	3 SOUTH ELEVATION	CUSTOM - FCO LETTERS ON BACKER PANEL	Х
4	4 WEST ELEVATION-TBD	RELOCATE PANEL SIGN PARTS DLVRY- NON-ILLUM	Х

Please show distance of freestanding sign from property line.

#### Section 6.2.10.D.2.b.iii:

"Low profile signs may be located in a setback area, but shall be located no closer than 3 feet from a lot line, parcel, or tract line."

Please show distance between proposed freestanding sign and existing freestanding sign within same commercial/industrial center. Google maps shows "Collision Center" sign on site, in between 10706 and 10682 Maltese.

#### Section 6.2.10.D.2.b.v:

'No freestanding sign shall be closer than 500 feet to any other freestanding sign along the same road frontage if the signs are located int he same commercial center or industrial center"



DRAWING TYPE	
CONCEPTUAL	TECHNICAL X

SITE MAP/AERIAL VIEW
SCALE: N.T.S.

	KEVIJIONJ
1) U	pdated Monument Type; Raised Sign #1
	pdated Sign #3
2/5	puated sign #3
3)_	
4)_	

It is the intent and purpose of this color rendering to provide a basic color representation of your sign finish and color. Existing painted surfaces will have a perceptible difference in shade and printed solors will vary from actual paint finish and color. Existing painted surfaces will have a perceptible difference in shade and printed solors will vary from actual paint finish and color. Existing painted surfaces will have a perceptible difference in shade and printed solors.



imagenational.com

abeled accordingly) & must comply with UL-41.1 install procedures. Canada - all signs must be CAS compliant. This sign(s) is intended to be installed in accordance with requirements of article 600 of the National Electrical Code and/or applicable local

**Client: CALIBER COLLISION** 

**FALCON, CO 80831** 

# TBD

Design Number: Date: 12/27/22

File Location: CCC-TBD-FalconCO-122722-R2

Page No.

**10706 MALTESE POINT** Designer: Sb / RA **CALIBER COLLISION** 

#### **EXISTING CONDITIONS**



#### **NORTH ELEVATION @ 10778 MALTESE POINT**

**SCALE: NTS** 

ALLOWED SQ. FT.: 88.5 PROPOSED SQ. FT.: 68.5

## **PROPOSED CONDITIONS**



#### **NORTH ELEVATION @ 10706 MALTESE POINT**

SCALE: 3/32" = 1'-0"

#### **GENERAL NOTES**

RACEWAY WILL NEED TO BE PAINTED TO MATCH CORRUGATED **BACKGROUND** 

#### **CITY CODE & ALLOWANCES**

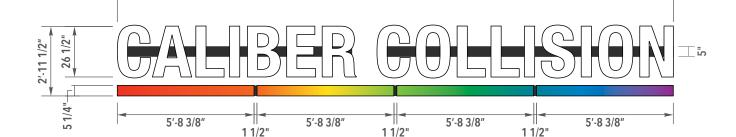
1.5 SQ. FT. OF SIGN AREA AGGREGATE ALLOWED PER 1 LF. OF STREET FRONTAGE





#### SIMULATED NIGHT VIEW

SCALE: N.T.S.



23'-2"

# RELOCATE EXISTING ILLUMINATED CHANNEL LETTERS - RACEWAY

It is the intent and purpose of this color rendering to provide a basic color representation of your sign finish and color. Existing painted surfaces will have a perceptible difference in shade and printed solors will vary from actual paint finish and color. Existing painted surfaces will have a perceptible difference in shade and printed solors will vary from actual paint finish and color. Existing painted surfaces will have a perceptible difference in shade and printed solors.



(labeled accordingly) & must comply with UL-41.1 install procedures. Canada - all signs must be CAS compliant. This sign(s) is intended to be installed in accordance with requirements of article 600 of the National Electrical Code and/or applicable local

**Client: CALIBER COLLISION** 

#TBD

**10706 MALTESE POINT FALCON, CO 80831** 

Date: 12/27/22

Design Number:

Designer: Sb / RA

**Account Manager: JG** 

File Location: CCC-TBD-FalconCO-122722-R2

3 of 9

Page No.

#### **PROPOSED CONDITIONS (EAST)**



### **PROPOSED CONDITIONS (EAST)**



#### **GENERAL NOTES**

NEW ELECTRICAL CIRCUIT REQUIRED LANDSCAPE REPAIRS AS NEEDED

#### **CITY CODE & ALLOWANCES**

1.5 SQ. FT. OF SIGN AREA AGGREGATE ALLOWED PER 1 LF. OF STREET FRONTAGE

#### **MONUMENT SIGN @ MALTESE POINT**

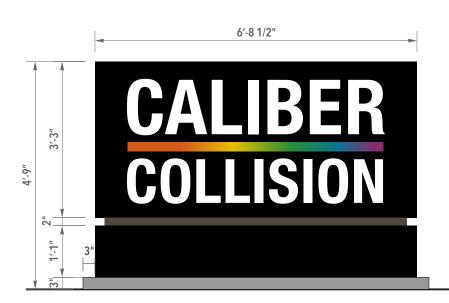
**SCALE: NTS** 

ALLOWED SQ. FT.: 40.0 PROPOSED SQ. FT.: 30.1



SIMULATED NIGHT VIEW

SCALE: N.T.S.



D/F ILLUMINATED MONUMENT SIGN
SCALE: 1/2" = 1'-0"

It is the intent and purpose of this color rendering to provide a basic color representation of your sign finish and color. Existing painted surfaces will have a perceptible difference in shade and printed solors will vary from actual paint finish and color. Existing painted surfaces will have a perceptible differences.



imagenational.com

labeled accordingly) & must comply with UL-41.1 install procedures. Canada - all signs must be CAS compliant. This sign(s) is intended to be installed in accordance with requirements of article 600 of the National Electrical Code and/or applicable local

**Client: CALIBER COLLISION** 

# TBD

**10706 MALTESE POINT FALCON, CO 80831** 

Design Number: Date: 12/27/22

Designer: Sb/RA

**Account Manager: JG** 

**CALIBER COLLISION** 

File Location: CCC-TBD-FalconCO-122722-R2

4 of 9

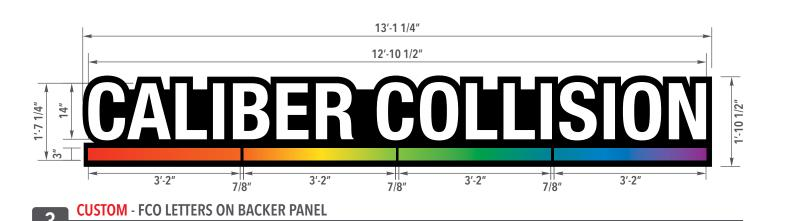
Page No.

#### **PROPOSED CONDITIONS**



**SOUTH ELEVATION** 

SCALE: 1/16'' = 1'-0''ALLOWED SQ. FT.: 88.5 PROPOSED SQ. FT.: 20.0





#### **CITY CODE & ALLOWANCES**

1.5 SQ. FT. OF SIGN AREA AGGREGATE ALLOWED PER 1 LF. OF STREET FRONTAGE



It is the intent and purpose of this color representation of your sign finish and color. However, digital media and printed surfaces will have a perceptible difference in shade and printed surfaces will have a perceptible difference in shade and printed surfaces will have a perceptible difference in shade and printed surfaces.



labeled accordingly) & must comply with UL-41.1 install procedures. Canada - all signs must be CAS compliant. This sign(s) is intended to be installed in accordance with requirements of article 600 of the National Electrical Code and/or applicable local

Client: CALIBER COLLISION

Site: #TBD

Design Number: Date: 12/27/22 **10706 MALTESE POINT FALCON, CO 80831** 

Designer: Sb / RA

**Account Manager: JG** 

File Location: CCC-TBD-FalconCO-122722-R2

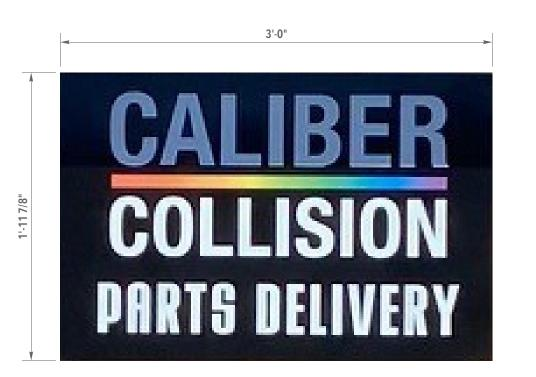
Page No.

#### **EXISTING CONDITIONS**



#### **WEST ELEVATION @ 10778 MALTESE POINT**

SCALE: 3/8"=1'-0" 6.0 SQ. FT.





RELOCATE PANEL SIGN PARTS DLVRY- NON-ILLUM



REMOVE EXISTING PANEL SIGN AND INSTALL ON NEW BUILDING

INSTALLATION LOCATION TBD

**CITY CODE & ALLOWANCES** 



It is the intent and purpose of this color rendering to provide a basic color representation of your sign finish and color. Existing painted surfaces will have a perceptible difference in shade and printed solors will vary from actual paint finish and color. Existing painted surfaces will have a perceptible difference in shade and printed solors will vary from actual paint finish and color. Existing painted surfaces will have a perceptible difference in shade and printed solors.



labeled accordingly) & must comply with UL-41.1 install procedures. Canada - all signs must be CAS compliant. This sign(s) is intended to be installed in accordance with requirements of article 600 of the National Electrical Code and/or applicable local

Client: CALIBER COLLISION

Site: #TBD

**10706 MALTESE POINT FALCON, CO 80831** 

Date: 12/27/22

Designer: Sb/RA

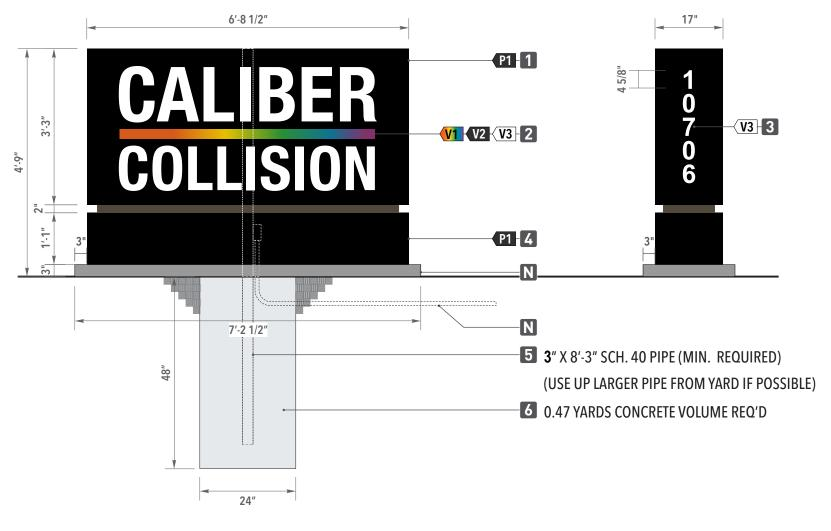
Design Number:

File Location: CCC-TBD-FalconCO-122722-R2

6 of 9

Page No.

**Account Manager: JG** © 2021 Image National, Inc. This design is an original work of authorship by Image end, until the use of this design is authorized by image and, until the use of this design is authorized by image owns the ecopyright protection by the copyright law of the United States (title 17, U.S. Code). All rights are reserved by image on until the use of this design is authorized by image on until the use of this design is authorized by image on until the use of this design is authorized by image on until the use of this design is authorized by image and, until the use of this design is authorized by image and, until the use of this design is authorized by image and, until the use of this design is authorized by image and, until the use of this design is authorized by image and, until the use of this design is authorized by image and, until the use of this design is authorized by image and, until the use of this design is authorized by image and, until the use of this design is authorized by image and, until the use of this design is authorized by image and, until the use of this design is authorized by image and, until the use of this design is authorized by image and, until the use of this design is authorized by image and, until the use of this design is authorized by image and, until the use of this design is authorized by image and, until the use of this design is authorized by image and until the use of this design is authorized by image and until the use of this design is authorized by image and until the use of this design is authorized by image and until the use of this design is authorized by image and until the use of this design is authorized by image and until the use of this design is authorized by image and until the use of this design is authorized by image and until the use of this design is a third the until the until the use of this design is a third the until the u



D/F ILLUMINATED MONUMENT SIGN

SCALE: 1/2" = 1'-0'

	<b>FABRICATION SPE</b>	CIFICATIONS
1 CABINET	CONSTRUCTION	SIGN COMP BLEED FRAME
	TYPE	D/F
	PAINT COLOR	PER COLOR KEY (P1)
	ILLUMINATION	SLOAN LED 6500K
	<b>POWER SUPPLY</b>	SLOAN 24V Power Supply
2 FACE	MATERIAL	3M Pangraphics w/ Vinyl
	VINYL COLOR	PER KEY (V1)(V2) (V3) (V4)
3 ADDRESS	VINYL	PER COLOR KEY (V1, V2)
4 BASE	CONSTRUCTION	EXTRUDED ALUMINUM
5 SUPPORT	TYPE	<b>3</b> " SCH. 40 PIPE
6 FOOTING	ТҮРЕ	0.47 YARDS CONCRETE VOLUME

#### NOTE:

N

- (1) 20 AMP CIRCUIT REQUIRED TO SIGN BY OTHERS
- DISCONNECT SWITCH ON NON-STREET SIDE
- 3" TALL CONCRETE PAD BY IMAGE NATIONAL INSTALLER TO EXTEND 3" PAST BASE OF SIGN ON ALL SIDES

	COLOR KEY		
V1	VINYL	3M IJ3630-20 - COLOR BAR GRAPHICS	
<b>V2</b>	VINYL	3M 3630-22 - BLACK VINYL	
<b>V3</b>	VINYL	3M 3660M UV PROTECTIVE FILM- ENTIRE FACE	
P1	PAINT (	MP 923 BLACK SATIN FINISH	

NOTE: THE COLORS DEPICTED ON THIS RENDERING REPRESENT COLOR INTENT ONLY AND MAY NOT MATCH ACTUAL COLORS ON FINISHED PRODUCT. PLEASE REFER TO COLOR CALL-OUTS AND SPECIFIED VENDOR SAMPLES FOR APPROVED COLOR SPECIFICATIONS.



It is the intent and purpose of this color rendering to provide a basic color representation of your sign finish and color. Existing painted surfaces will have a perceptible difference in shade and printed colors. Existing paint color formula will minimize the differences.



imagenational.com

UNDERWRITERS LABORATORIES ELECTRIC SIGN

NAMPA PLANT -UL #433195-001

U.S. & P.R. - All signs conform to UL-48/2161 (labeled accordingly) & must comply with UL-41.1 install procedures. Canada - all signs must be CAS compliant. This sign(s) is intended to be installed in accordance with requirements of article 600 of the National Electrical Code and/or applicable local codes. This includes proper grounding and bonding of the sign.

Client: CALIBER COLLISION

# TBD 10706 MALTESE POINT

**FALCON, CO 80831** 

Date: 12/27/22

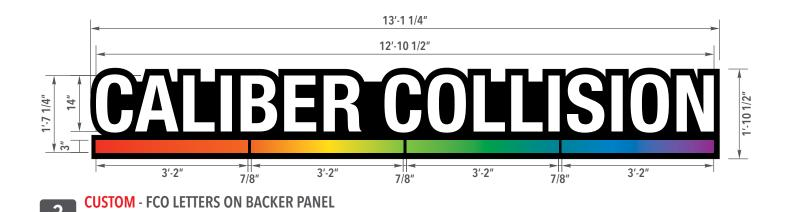
Designer: Sb / RA

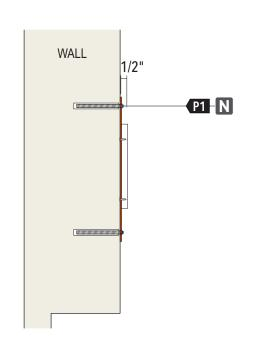
**Account Manager: JG** 

File Location: CCC-TBD-FalconCO-122722-R2

Page No.

CALIBER COLLISION





SIDE SECTION DETAIL

SCALE: 1 1/2" = 1'-0"

		FABRICATION SPECIFICATIONS	
1	PANEL	MATERIAL	1/8" ALUMINUM
		COLOR	PER COLOR KEY (P1)
		MOUNTING	1/4" x 6" STUDS
		I	
2	FCO LETTERS	MATERIAL	1/2" WHITE ACRYLIC
		BARS COLOR	PER COLOR KEY (G1)
		MOUNTING	#10 x 3/8" C.S. SCREWS

#### NOTES

MOUNTING HARDWARE PAINTED TO MATCH BACKGROUND OF SIGN.

#### **COLOR KEY**

<b>G1</b>	VINYL	DIGITAL PRINT WITH UV COATING
P1	<b>PAINT</b> (	MP 923 BLACK SATIN FINISH

NOTE: THE COLORS DEPICTED ON THIS RENDERING REPRESENT COLOR INTENT ONLY AND MAY NOT MATCH ACTUAL COLORS ON FINISHED PRODUCT. PLEASS REFER TO COLOR CALL-OUTS AND SPECIFIED VENDOR SAMPLES FOR APPROVED COLOR SPECIFICATIONS.

#### 'CUSTOM' DESCRIPTION

FLAT CUT LETTERS ON BACKER ARE NOT PART OF THE SIGN FAMILY



It is the intent and purpose of this color rendering to provide a basic color representation of your sign finish and color. Existing painted surfaces will have a perceptible difference in shade and sheen from your sign finish. Providing a sample of the paint you wish to match or a Matthews paint color formula will minimize the differences.



imagenational.com

UNDERWRITERS LABORATORIES ELECTRIC SIGN

NAMPA PLANT -UL #433195-001

U.S. & P.R. - All signs conform to UL-48/2161 (labeled accordingly) & must comply with UL-41.1 install procedures. Canada - all signs must be CAS compliant. This sign(s) is intended to be installed in accordance with requirements of article 600 of the National Electrical Code and/or applicable local codes. This includes proper grounding and bonding

Client: CALIBER COLLISION

**FALCON, CO 80831** 

# TBD Date:

Date: 12/27/22

Designer: Sb / RA

**Account Manager: JG** 

Design Number:

OALIDED COLLICION

File Location: CCC-TBD-FalconCO-122722-R2

Page No.

8 of 9

© 2021 Image National, Inc. This design is an original work of authorship by Image National, Inc. (image) which owns the copyright protection by the copyright protection by the design in copies, in graphic form or as a sign; b) prepare derivative works based upon the design; c) distribute copies of the design by sale or other transfer of ownership; and d) display the design publicly.





It is the intent and purpose of this color rendering to provide a basic color representation of your sign finish and color. Existing painted surfaces will have a perceptible difference in shade and sheen from your sign finish. Providing a sample of the paint you wish to match or a Matthews paint color formula will minimize the differences.



imagenational.com

UNDERWRITERS NAMPA PLANT UL #433195

U.S. & P.R. - All signs conform to UL-48/2161 (labeled accordingly) & must comply with UL-41.1 install procedures. Canada - all signs must be CAS compliant. This sign(s) is intended to be installed in accordance with requirements of article 600 of the National Electrical Code and/or applicable local codes. This includes proper grounding and bonding

Client: CALIBER COLLISION

Site: # TBD 10706 MALTESE POINT FALCON, CO 80831 Design Number:

Date: 12/27/22

Designer: Sb / RA

Account Manager: JG

File Location: CCC-TBD-FalconCO-122722-R2 Page No.

**CALIBER COLLISION**